Saying Thanks with Acknowledgments





How Donations are Processed

Types of Acknowledgments

Creating Templates

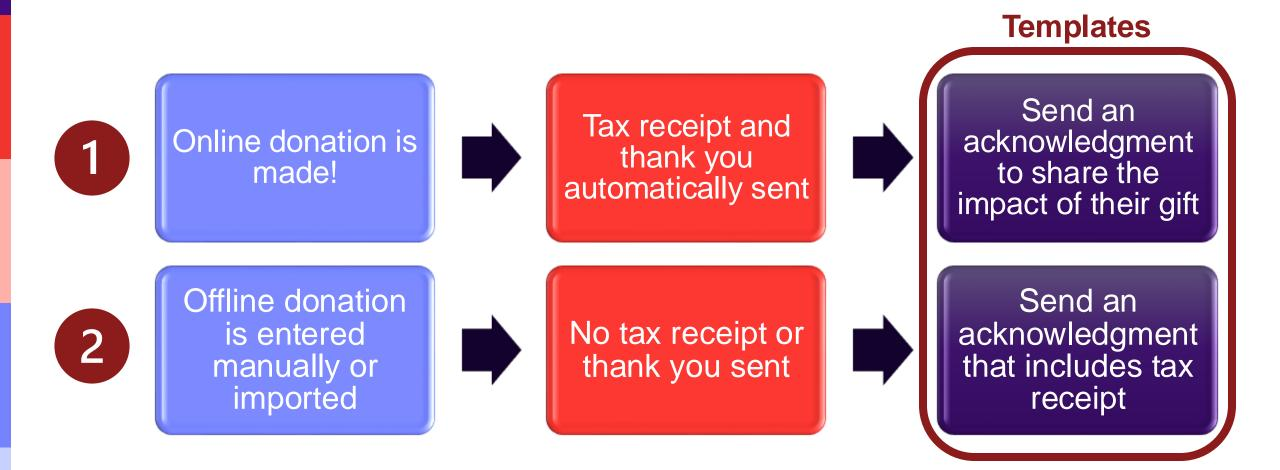
Next Steps and Q&A



How Donations are Processed



Two types of donations





Next Steps




Putting it all together

Use these best practices in thanking your donors

- 1. Start small with two templates
- 2. Establish a weekly routine
- 3. Add additional elements to represent other gifts





Additional Resources



Additional Learning Opportunities

Other webinars available in Bonterra Academy (live and recorded)

1. Foundational Webinars

Tailored to help you accomplish major tasks in Network for Good.

2. Advanced Webinars

Unlock the more advanced functionalities for skilled users.

3. Coaching Webinars

Provide best-practice advice to maximize fundraising and engagement efforts for nonprofits.

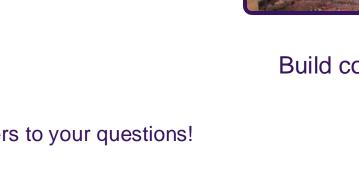
4. New Product Release Webinars

Deep dive into newly released features!

5. Ask the Experts Q&A Webinars

Connect directly with Bonterra experts and get answers to your questions!

https://bonterratech.com/training#network-for-good





Build confidence and knowledge in our software.

\rm (] Bonterra

Contacting the Customer Support Team | 8am – 7pm ET

Chat ,	 In-app messenger support for quick, technical questions Blue dot in bottom right corner of system Expect a reply in 2-3 hours
Email	 success@networkforgood.com Dedicated team to resolve product problems and questions Expect a reply in 2-3 business days
But first!	You can access View Guides and Help Articles in the Help tab in your software to find a comprehensive library of articles, guides, walkthroughs, and videos.



Q & A

- Ask questions about functionality covered in this training
- Ask real-life application questions
- Or sign off and we will see you in the next training!





Thank you for attending!

We hope to see you in future trainings.

